

ALLIED INNOVATIONS, LLC Manufacturing the Product Lines of Len Gordon 7215 Bermuda Rd Las Vegas NV 89119-4304

AS-V COMBO
With transformer

DESCRIPTION:

The AS-V COMBO with Transformer is a dual voltage safety air switch with a built-in 24V transformer. It is designed to operate one or two 24V motorized valves.

SERVICE RATINGS:

120/240V 1AMP 50/60Hz 2 WIRE PLUS GROUND MAXIMUM RUNNING LOAD

OUTPUT:

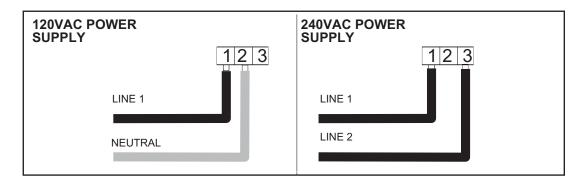
2 CIRCUITS 24VAC .075AMP

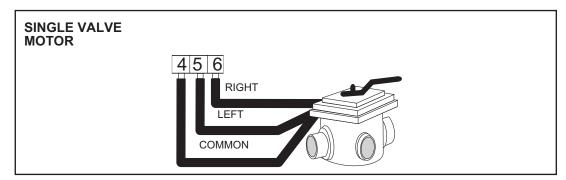
OPERATION:

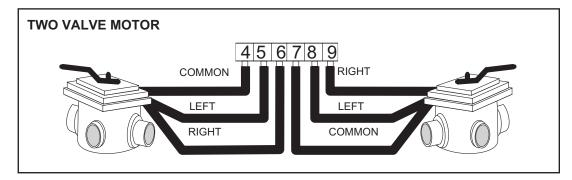
With each push of the air button, the valves position will be changed.

1	2
Valves rotate clockwise	Valves rotate counter-clockwise

TYPICAL INSTALLATION:







NOTE:

Ground connections are not shown and vary with installations.

CAUTION:

USE COPPER CONDUCTORS ONLY. Do not lubricate relays. All Allied Innovations, LLC controls must be installed by a licensed electrician according to these instructions.

READ AND SAVE THESE INSTRUCTIONS

IMPORTANT SAFETY INSTRUCTIONS READ AND FOLLOW ALL INSTRUCTIONS

- 1. CAUTION: Risk of Electric shock. Install the electrical control box at least 5 feet (1.52 m) from inside wall of the pool, spa or hot tub.
- 2. Use only non-conductive tubing to any air actuator.
- 3. The electrical supply for this product must include a suitable rated switch or circuit breaker to open all ungrounded supply conductors to comply with section 422-20 of the National electric code, ANSI/NFPA 70-1987.
- 4. WARNING: To reduce the risk of injury, do not permit children to use this product unless they are closely supervised at all times.
- 5. For units for use in other than single family dwellings, a clearly labeled emergency switch shall be provided as part of the installation. The Switch shall be readily accessible to occupants and shall be installed at least 5 feet (1.52m) away, adjacent to, and within sight of the unit.
- 6. A pressure wire connector is provided on metallic enclosures to permit connections of a minimum No. 8 AWG solid copper bonding conductor between any metal equipment, metal enclosures of electrical equipment, metal water pipe, or conduit within 5 feet (1.5 m) of the unit as needed to comply with local requirements. Plastic enclosures are supplied with an internal equipment ground bar.
- 7. THIS CONTROL MUST BE FACTORY INSTALLED BY A LICENSED ELECTRICIAN ACCORDING TO STATE, NATIONAL, AND LOCAL ELECTRICAL CODE AND INSTRUCTIONS.
- 8. Use copper conductors only.
- 9. Install conduit down to provide drainage of compartment for electrical components.
- 10. A ground-fault circuit interrupter (GFCI) designated line is to be installed in accordance with National Electrical Code, Canadian Electrical Code and all local codes in effect at the time of installation. When unit is provided with GFCI, the GFCI must be tested monthly. To conduct the test, the unit must be operating. Push the test button. The unit should stop operating and the reset button should appear. Push the reset button. The unit should now operate normally. If the interrupter fails to operate in this manner, there is a ground flowing. Indicating the possibility of electrical shock. Disconnect the power unit. The fault has been corrected.

READ AND SAVE THESE INSTRUCTIONS

WARRANTY

Allied Innovations LLC warrants its products to be free from defects in workmanship and material under normal use and conditions for a period of one year from the date of original manufacture. Should repair be required by reason of any defect or malfunction during the warranty period, Allied Innovations LLC will repair, or at their discretion, replace this product without charge, subject to verification of the defect or malfunction. The repair is required after the expiration date of the warranty period, Allied Innovations LLC will repair this product and bill for any necessary replacement parts, shipping and handling.

This warranty is void if: 1) the unit is not installed per the instruction; 2) is connected to improper voltage; 3) is subjected to chemical corrosion; 4) is mechanically or electrically altered in any way; 5) is subjected to water or immersion; 6) contacts show evidence of short circuiting, or the unit has been visibly damaged by accident or misuse or which has been damaged by wind, rain, lighting, freezing or other cause; 7) upon which the serial number or manufacture date has been altered, effaced or removed. There is a charge for replacement parts if the defective unit is returned for any of the reasons listed above.

Allied Innovations LLC shall not be liable for any inconvenience, loss of time or incidental expenses incurred. Allied Innovations LLC shall not be liable for any labor charges associated with the removal or re-installation of any so-claimed defective products.

This is the only warranty expressed by Allied Innovations LLC. Warranties implied under state law, including any implied warranty of merchantability or fitness for a particular purpose, shall be limited to one year from the date of manufacture.

Allied Innovations LLC disclaims any liability for any incidental or consequential damages.

Ship as follows:

- 1. Pack the unit in a well padded, heavy corrugated box.
- 2. Include name, return address and daytime phone number along with a short description of problem with control.
- 3. Mail the unit, prepaid, to the address listed below:

Technical Service Department Allied Innovations LLC 7215 Bermuda Road Las Vegas, NV 89119-4304

- 4. All repairs are warranted for a period of 90 days from date of repair.
- Repairs will be held a maximum of 90 days. During this period, if there is no approval to proceed with repair within 60 days, the customer will be sent a letter of product status. After the 90 days, if there is no response, product is discarded.

Some states do not allow the exclusion or limitation of incidental or consequential damages, therefore the above limitations may not apply to you.

ALLIED INNOVATIONS, LLC Manufacturing the Product Lines of Len Gordon

Manufacturing the Product Lines of Len Gordon 7215 Bermuda Rd Las Vegas NV 89119-4304 Phone (702) 361-0600 Fax (702) 361-0613 www.AlliedInnovations.com